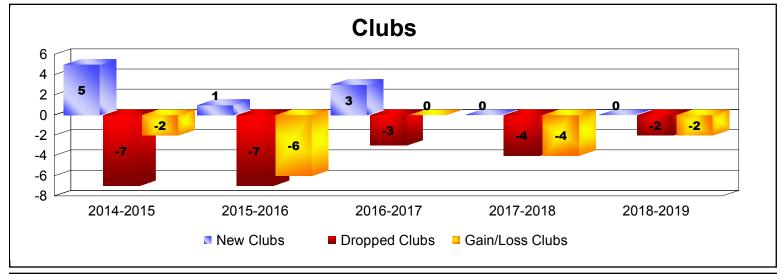
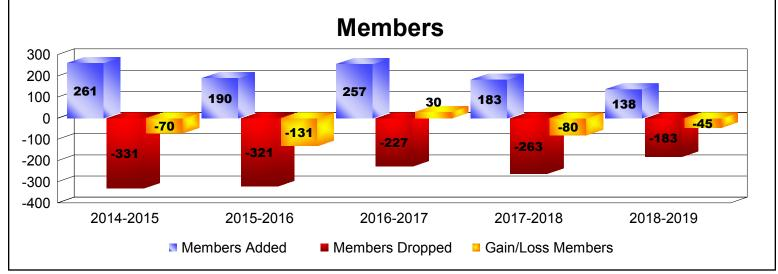
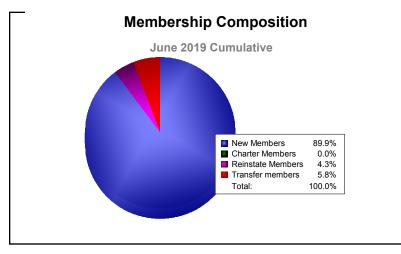
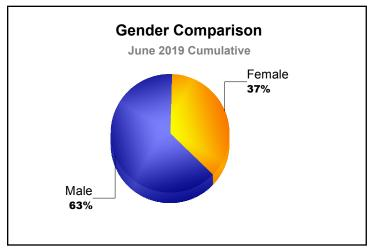
District 2 X2 As of June 2019 Cumulative

Year	New Clubs	Dropped Clubs	Gain/ Loss Clubs	New Members	Charter Members	Reinstate Members	Transfer Members	Total Member Added	Total Members Dropped	Gain/ Loss Members
2014-2015	5	-7	-2	118	121	9	13	261	-331	-70
2015-2016	1	-7	-6	140	31	8	11	190	-321	-131
2016-2017	3	-3	0	176	64	7	10	257	-227	30
2017-2018	0	-4	-4	168	2	8	5	183	-263	-80
2018-2019	0	-2	-2	124	0	6	8	138	-183	-45
Average	2	-5	-3	145	44	8	9	206	-265	-59









MBR0065 Page 1 of 1 10/3/2019 3:11:02PM